QUARTERLY COMMUNITY CONSULTATION

SEMPTEMBER 6, 2023





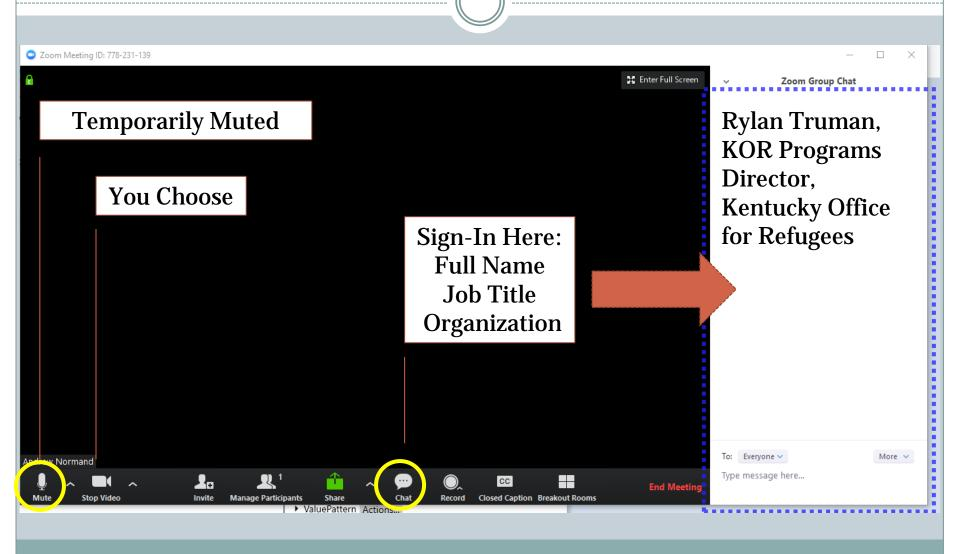




Meeting Agenda

- Refugee Arrival 2023 Data Kentucky Office of Refugees (KOR)
 (October 2022 August 2023)
- Refugee Resettlement Program updates Kentucky Refugee Ministries (KRM), Migrant & Refugee Services (MRS, Catholic Charities of Louisville), International Rescue Mission (IRC)
- Partner Announcements/Updates
- Q&A

Please Sign-In



- State Refugee Coordinator's office located in Louisville
 - Kentucky Office for Refugees (KOR)
 - Department of Catholic Charities of Louisville
- Three Refugee Resettlement Agencies
 - Catholic Charities Migration and Refugee Services (MRS)
 - Kentucky Refugee Ministries (KRM)
 - International Rescue Committee (IRC)

Refugee Arrivals

- State Refugee Coordinator's office located in Louisville
 - Kentucky Office for Refugees (KOR)
 - Department of Catholic Charities of Louisville
- Three Refugee Resettlement Agencies
 - Catholic Charities Migration and Refugee Services (MRS)
 - Kentucky Refugee Ministries (KRM)
 - International Rescue Committee (IRC)

ARRIVALS BY IMMIGRATION STATUS FY 2023

October 1, 2022 – August 25, 2023

Immigration Status (All Statuses)	Number of Arrivals
Cuban/Haitian Entrant	7002
Refugee	1255
U.S. Born Child	93
Ukrainian Parolee	63
ORR Eligible Child	42
SIV	22
Asylee	18
Afghan Parolee	4
Grand Total	8499

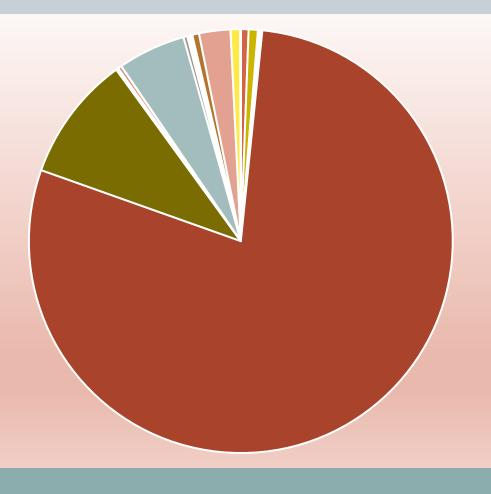




Arrivals By Nationality FY 2023


October 1, 2022 – August 25, 2023

Nationality (All Statuses	Number of Arrivals
Afghanistan	50
Burma	60
Burundi	10
Cameroon	3
Central African Republic	8
Colombia	7
Cuba	6698
Dem. Rep. Congo	813
Egypt	1
El Salvador	7
Eritrea	7
Ethiopia	1
Guatemala	22
Guinea	2
Haiti	439
Honduras	25
Iran	2
Iraq	13
Pakistan	2
Rwanda	1
Somalia	11
Spain	1
Sri Lanka	3
Sudan	44
Syria	203
Ukraine	62
Uzbekistan	2
Venezuela	1
Yemeni	1
Grand Total	8499



- Afghanistan
- Burma
- Burundi
- Cameroon
- Cameroon
- Central African Republic
- Colombia
- Cuba
- Dem. Rep. Congo
- Egypt
- El Salvador
- Eritrea
- Ethiopia
- Guatemala
- Guinea
- Haiti
- Honduras
- Iran
- Iraq
- Pakistan
- Rwanda
- Somalia
- Spain
- Sri Lanka
- 011 201111
- Sudan
- Syria
- Ukraine
- Uzbekistan
- Venezuela
- Yemeni



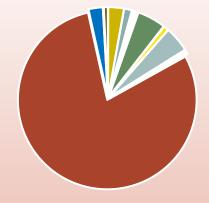


Arrivals by Primary Language FY 2023

October 1, 2022 – August 25, 2023

Primary Language (All Statuses)	Number of Arrivals	
Amharic	2	
Arabic	240	
Bembe	119	
Burmese	15	
Chin	18	
Dari	28	
Dinka	7	
English	11	
Farsi/Persian	12	
French	4	
Fur	3	
Haitian Creole	435	
Karen	7	
Kinyamulenge	73	
Kinyarwanda	394	
Kirundi	6	
Kurdish	1	
Lingala	3	
Malay	1	
Other - Non-English	22	
Pashto	12	
Punjabi	2	
Rohyingya	10	Amharic
Russian	2	
Sah	1	Dari
Somali	12	- F
Spanish	6765	■ Fur
Swahili	218	■ Kirundi
Tamil	3	
Tedim	5	■ Pashto
Tigrignia	6	1 401110
Ukrainian	61	Somali
Zotung	1	
Grand Total	8499	Tigrignia

Number of Arrivals by Primary Language



- Arabic Bembe Dinka English Haitian Creole Karen Kurdish Lingala
- Rohyingya Punjabi Spanish Swahili

Zotung

Ukrainian

■ Farsi/Persian Kinyamulenge Malay

Burmese

French Kinyarwanda Other - Non English

Chin

Russian Sah Tamil Tedim

Arrivals by Education Background FY 2023

Age 18 and Over

Highest Level of Education	% of Arrivals by Education Background
No Formal Education	1%
Primary School	4%
Secondary School	41%
Some College	7%
College Graduate	7%
Graduate School / PHD	1%
The Educational Documents have not yet been Provided	40%
Grand Total	100%

Arrivals by Age Group 2023 10/01/23 - 8/25/23

Age Group	% of Arrivals
Young Children (0-5)	8%
School Age (6-17)	12%
Working Age (18-64)	78%
65 and over	2%
Grand Total	100%

Housing Assistance FY 2023 10/01/2022 - 08/25/2023

Service Duration	Number of Clients	Amount / Unit Value
Housing Assistance Month 1	123	\$71,726
Housing Assistance Month 2	34	\$13,379
Housing Assistance Month 3	25	\$9,879
Housing Assistance Month 4	9	\$4,135
Housing Assistance Month 5	7	\$3,036
Housing Assistance Month 6	3	\$1,471
Housing Assistance Month 7	3	\$1,471
Housing Assistance Month 8	2	\$1,162
Housing Assistance Month 9	2	\$1,162
Grand Total	208	\$107,421

Note: There are a total of 76 instances of duplicate clients who have received services more then once.

Louisville Employment Data FY 2023

10/01/2022 - 08/25/2023

Employment Data		
Total # of Job Placements	729	
Total # of Employers	252	
Average Wage	\$17.00	
Full Time Status	95 %	

Top 5 Employers	Number of Job Placements
Amazon	175
GE & GE Appliances	49
Ceva Logistics	25
Teasdale Latin Foods	24
JBS Swift	22
Other	434

Department of State Approved Capacity

Louisville Total (2024)

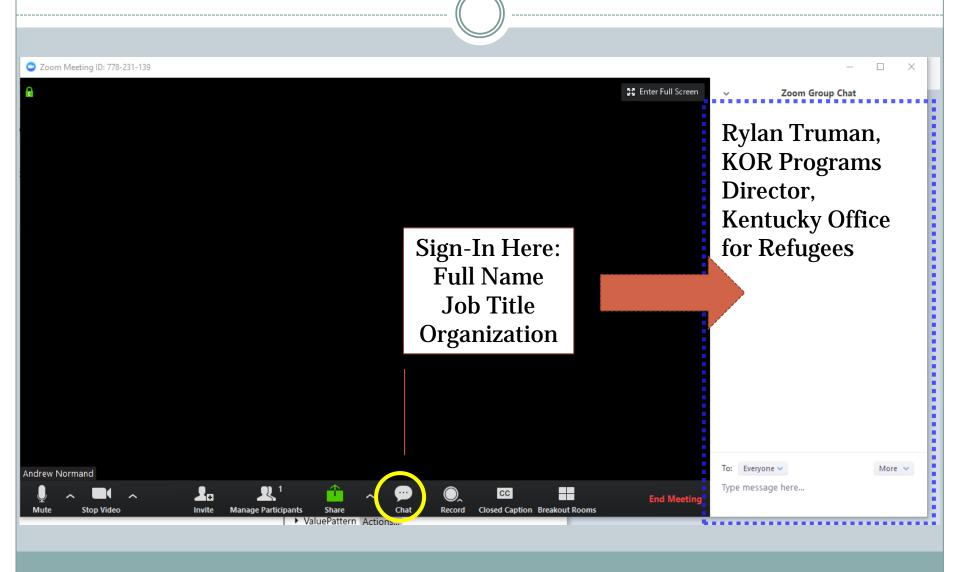
Agency	Proposed Refugees	Proposed Special Immigrant Visas (SIV's)
Kentucky Refugee Ministries (KRM)	760	20
International Rescue Mission (IRC)	250	30
Catholic Charities, Migrant & Refugee Services (MRS)	680	20
TOTAL	<mark>1,690</mark>	<mark>70</mark>

- Refugee Resettlement Program Updates
- Charities Migration and Refugee Services (MRS)
- Kentucky Refugee Ministries (KRM)
- International Rescue Committee (IRC)

Partner Announcements/Updates

○ Q&A

Reminder: Please Sign-In











Thank you for attending!

- Our next meeting will be on Wednesday,
 December 6, 2023.
- Final 2023 YTD will be completed.
- Location is TBD.
- Calendar invitations to follow this meeting.