QUARTERLY COMMUNITY CONSULTATION DECEMBER 6, 2023









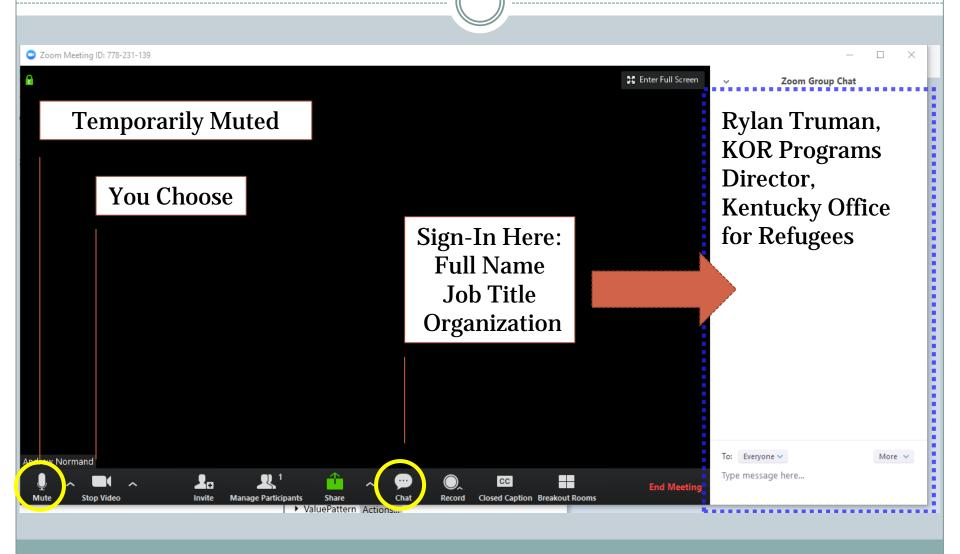
Meeting Agenda

- Refugee Resettlement in Louisville & Approved Capacity

 Becky Jordan, KOR, Ky. State
 Refugee Coordinator
- **Immigration Status Definitions** Alex Miniard, KRM, Communications & Outreach Manager
- Refugee Arrival 2023 Data (YTD) Becky Jordan, KOR, Ky. State Refugee Coordinator,
 (October 1, 2022 September 30, 2023)
- **Refugee Resettlement Program updates** Kentucky Refugee Ministries (KRM), Migrant & Refugee Services (MRS, Catholic Charities of Louisville), International Rescue Mission (IRC)
- Partner Announcements/Updates
- Q&A

Important Note: Wifi Network Password = ulvisitor

Please Sign-In



- State Refugee Coordinator's office located in Louisville
 - Kentucky Office for Refugees (KOR)
 - Department of Catholic Charities of Louisville
- Three Refugee Resettlement Agencies
 - Catholic Charities Migration and Refugee Services (MRS)
 - Kentucky Refugee Ministries (KRM)
 - International Rescue Committee (IRC)

Department of State Approved Capacity

Louisville Total (2024)

Agency	Proposed Refugees	Proposed Special Immigrant Visas (SIV's)
Kentucky Refugee Ministries (KRM)	760	20
International Rescue Mission (IRC)	250	30
Catholic Charities, Migrant & Refugee Services (MRS)	680	20
TOTAL	<mark>1,690</mark>	<mark>70</mark>

Immigration Statuses

REFUGEE

- After crossing an international border in fear for their life, registered with and protected by UNHCR (United Nations High Commissioner for Refugees)
- Approved for resettlement BEFORE arrival to US
- Granted full access to agency support and services
- Pathway to residency & citizenship; not subject to deportation back to a dangerous environment

INTERNALLY DISPLACED PERSON (IDP)

- Has fled their home in fear for their life due to war, natural disaster, conflict, etc., but remain within their home country
- Remains under the protection of their own country's government

ASYLUM SEEKER

- Has left their country of origin to seek international protection, but are awaiting claim decision
- Must prove they meet the definition of a refugee; subject to deportation
- Eligible for some agency support and government services, but not yet granted full access

PAROLEE/EVACUEE

- Formal admission to US under Temporary Protected Status (TPS)
- Response to a large-scale emergency

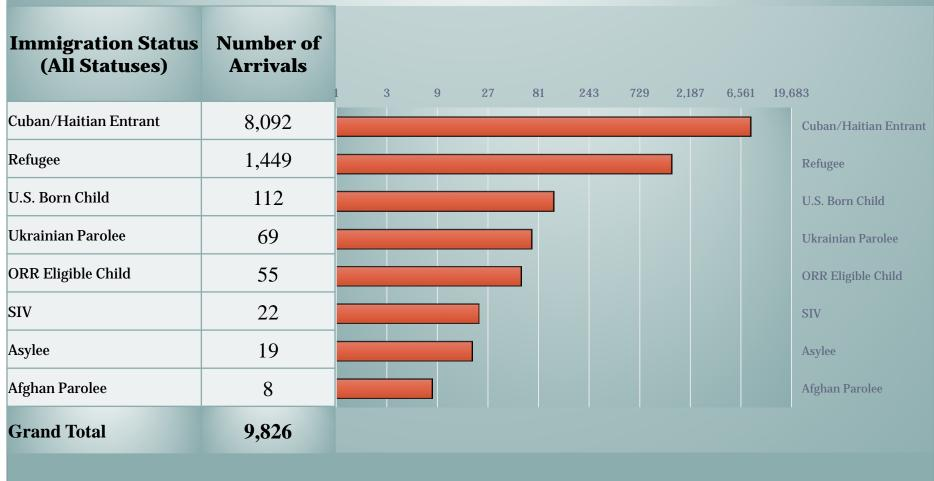
Immigration Statuses (continued)

- Special Immigrant Visa (SIV)
- Iraq or Afghan national who has worked directly with and aided the U.S. Armed Forces/government abroad for at least 12 months (most as interpreters)
- Entitled to full resettlement services; automatic pathway to citizenship
- Granted immediate Legal Permanent Residency (Green Card) to U.S. (Rather than eligibility after one year, as with refugee status)
- Many Afghans in the evacuation were SIVs, awaiting final approval or were in the application process
- Cuban, Nicaragua, Haitian, or Venezuelan (CNHV) Entrants or Parolees
- Cuban, Nicaraguan, Haitian or Venezuelan national eligible for private sponsorship through Biden administration Humanitarian Parole Program
- Eligible for certain agency services, government benefits and additional support
- Many Cubans and Haitians currently arriving to Louisville have gained entry to U.S. via this program

• Immigration Status Questions?

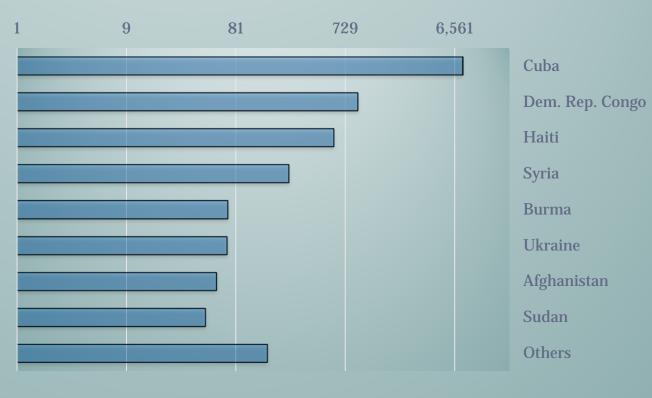
- Refugee Resettlement Data
 - 2023 Totals (10-1-22 to 9-30-23)
 - 2024 Quarter 1 Totals (10-1-23 to 11-30-23)





Arrivals By Nationality FY 2023 October 01, 2022 – September 30, 2023

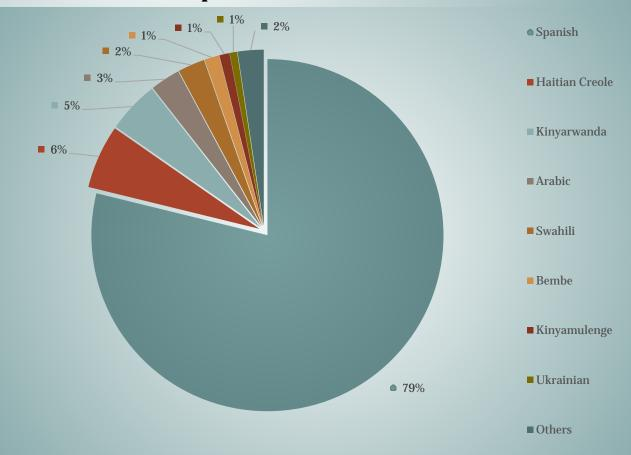
Nationality (All Statuses	Number of Arrivals
Cuba	7,681
Dem. Rep. Congo	941
Haiti	580
Syria	235
Burma	69
Ukraine	68
Afghanistan	55
Sudan	44
Others	153
Grand Total	9,826



Arrivals by Primary Language FY 2023 October 01, 2022 – September 30, 2023

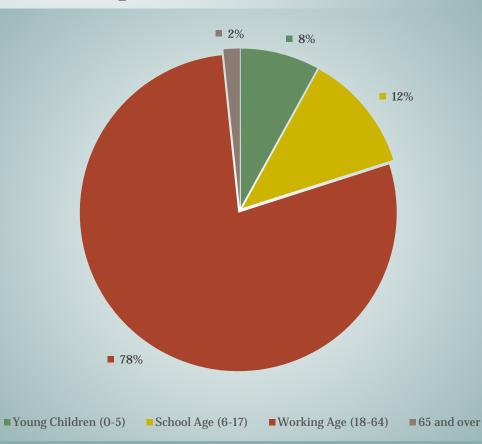
Primary Language	Number of Arrivals
Spanish	7,745
Haitian Creole	575
Kinyarwanda	467
Arabic	270
Swahili	243
Bembe	134
Kinyamulenge	91
Ukrainian	67
Others	234
a 1m . 1	0.007





Arrivals by Age Group FY 2023 October 01, 2022 – September 30, 2023

Age Group	Number of Arrivals
Young Children (0-5)	788
School Age (6-17)	1,184
Working Age (18-64)	7,691
65 and over	163
Grand Total	9,826



Employment Data FY 2023 October 01, 2022 – September 30, 2023

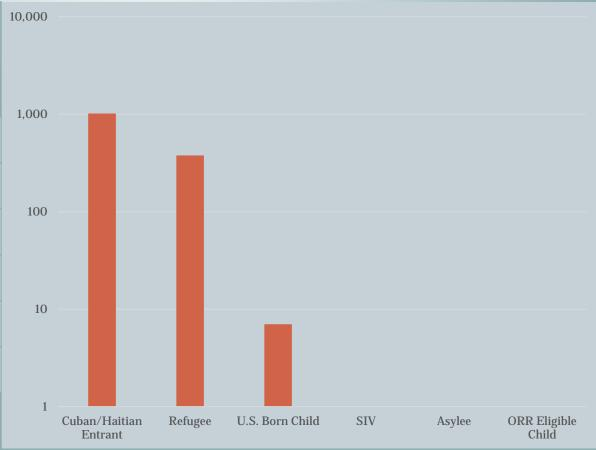
Employment Information		
Total # of Job Placements	<mark>1060</mark>	
Total # of Employers	336	
Average Wage	\$17.00	
Full Time Status	95 %	

Top 5 Employers	Number of Job Placements
Amazon	253
GE & GE Appliances	56
Ceva Logistics	45
JBS Swift	31
Teasdale Latin Foods	25
Other	650

Arrivals By Immigration Status FY 2024 (Quarter 1)

10/01/2023 - 11/30/2023

Immigration Status (All Statuses)	Number of Arrivals
Cuban/Haitian Entrant	1,014
Refugee	378
U.S. Born Child	7
ORR Eligible Child	1
SIV	1
Asylee	1
Grand Total	1,402



Arrivals By Nationality FY 2024 (Quarter 1)

10/01/2023 - 11/30/2023

Nationality (All Statues)	Number of Arrivals
Cuba	952
Dem. Rep. Congo	299
Haiti	68
Syria	32
Somalia	16
Rwanda	14
Others	21
Grand Total	1,402

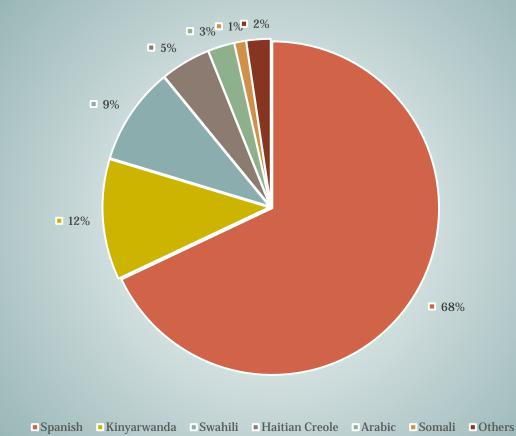
Arrivals by Primary Language FY 2024 (Quarter 1)

10/01/2023 - 11/30/2023

Primary Language	Number of Arrivals
Spanish	953
Kinyarwanda	164
Swahili	132
Haitian Creole	68
Arabic	36
Somali	16
Others	33

1,402

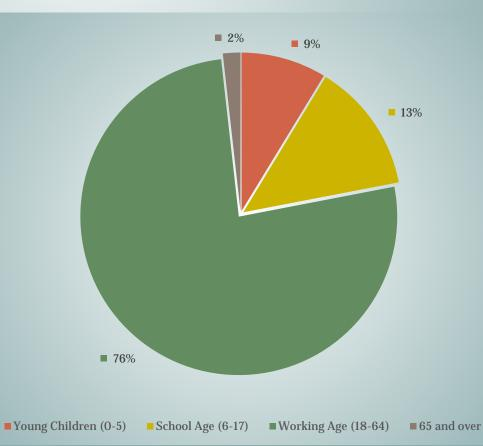
Grand Total



Arrivals by Age Category FY 2024 (Quarter 1)

10/01/2023 - 11/30/23

Age Category	Number of Arrivals
Young Children (0-5)	122
School Age (6-17)	186
Working Age (18-64)	1,069
65 and over	25
Grand Total	1,402



- Refugee Resettlement Program Updates
- Charities Migration and Refugee Services (MRS)
- Kentucky Refugee Ministries (KRM)
- International Rescue Committee (IRC)

Partner Announcements/Updates









Thank you for attending!

- Our next meeting will occur on Wednesday, March
 6, 2024 at this location (U of L, University Club,
 200 E. Brandeis Ave).
- Calendar invitations will be sent out.