Refugee Resettlement in Louisville

QUARTERLY COMMUNITY CONSULTATION

March 6, 2024

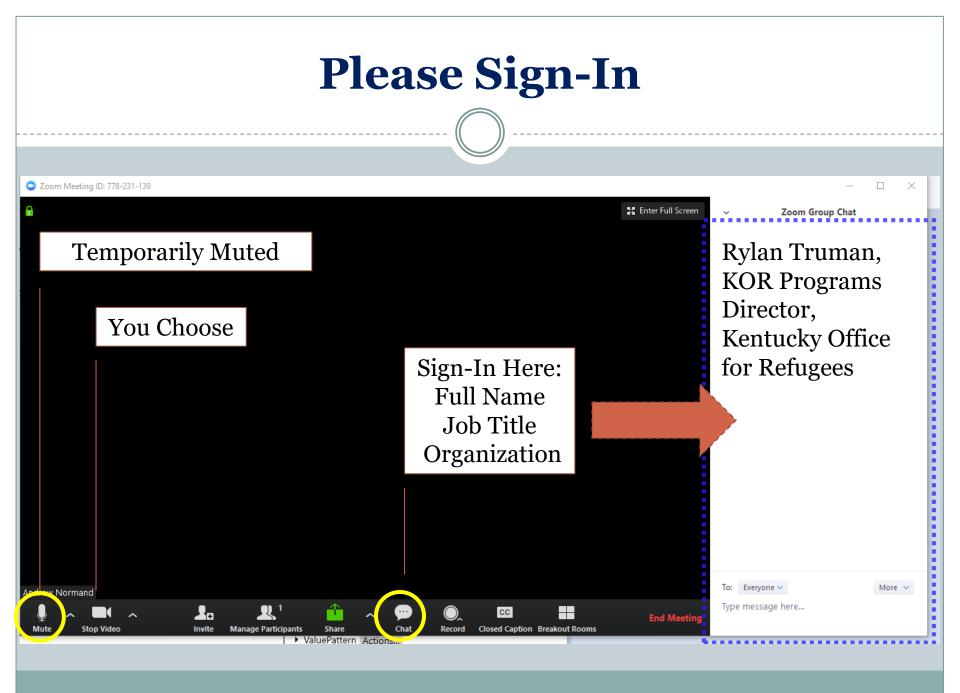












Kentucky Refugee Resettlement YTD Arrivals By City FY 2024 October 01, 2023 – January 31, 2024 Number of Arrivals by City City Number of Arrivals LOU 4,480 BG 353 LEX 317 COV 91 **OWB** 35 Grand 5,276 **Total**

2024 Refugee Resettlement in Kentucky (Quarter 2) Arrivals by City FY 2024 January 01, 2024 – February 29, 2024				
City	Number of Arrivals			
LOU	1,562			
LEX	135			
BG	143			
COV	74			
OWB	63			
Grand Total	1,97 7			

Refugee Resettlement in Louisville YTD

Arrivals By Immigration Status FY 2024 October 01, 2023 – January 30, 2024

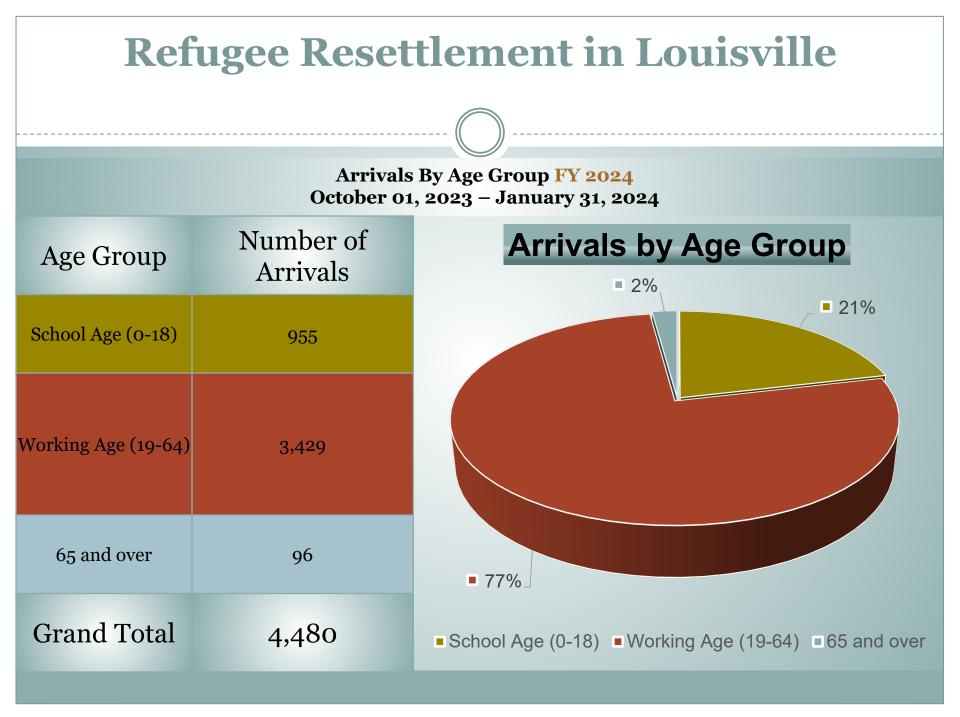
Immigration Status	Number of Arrivals
Asylee	1
Cuban/Haitian Entrant	3,747
ORR Eligible Child	8
Refugee	692
SIV	9
U.S. Born Child	19
Ukrainian Parolee	4
Grand Total	4,480

Refugee Resettlement in Louisville

Arrivals By Top 10 Zip Codes FY 2024 October 01, 2023 – January 31, 2024

Zip Code	Number Arrivals		
40219	815		
40214	761		
40218	579		
40216	429		
40215	212		
40213	207		
40229	174		
40258	160		
40220	151		
Other	992		
Grand Total	4,480		





Refugee Resettlement in Louisville YTD

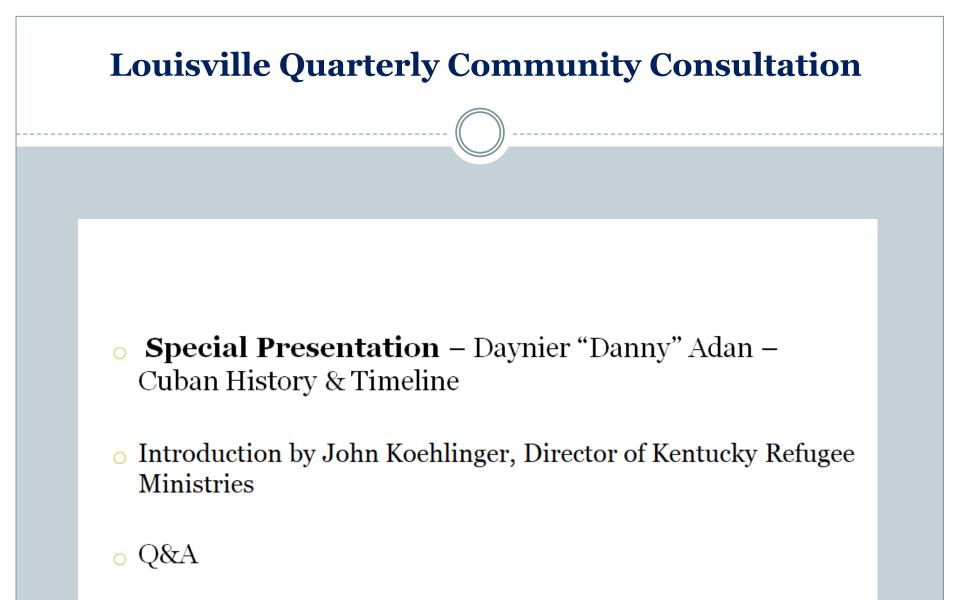
Arrivals By Primary Language FY 2024 October 01, 2023 – January 31, 2024

Primary Language	Number of Arrivals	Arrivals by Primary Language				age
Spanish	3,524	1	10	100	1,0	00 10,000
Haitian Creole	262	Spanish				
Kinyarwanda	236	Haitian Creole				
Swahili	221	Kinyarwanda				
Arabic	87	Swahili Arabic		_	-	
Kinyamulenge	50	- Kinyamulenge				
Somali	25	Somali				
Dari	21	– Dari				
Pashto	9	Pashto				
Other	45	Other		_		
Grand Total	4,480					

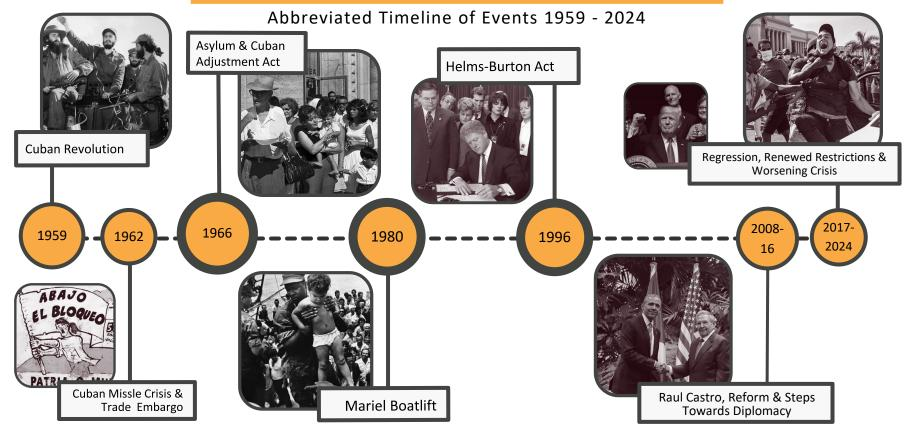
Refugee Resettlement in Louisville YTD

Arrivals By Nationality **FY 2024** October 01, 2023 – January 31, 2024

NT 11.		Age Group				
Nationality		School Age (0-18)	Working Age (19-64)	65 and over	Grand Total	
Cuba		576	2858	74	3508	
Dem. Rep. Congo		256	231	15	502	
Syria		32	35	2	69	
Haiti		35	224	2	261	
Republic of Congo				1	1	
Somalia	Number of Arrivals	8	17	1	26	
Afghanistan		13	16	1	30	
Rwanda		5	9		14	
Guatemala		2	5		7	
South Sudanese		2	3		5	
Burundi			2		2	
Burma		1	3		4	
Uganda		4			4	
Eritrea		5	3		8	
Brazil		1			1	
Sudan		6	7		13	
Iraq		3	7		10	
Nicaragua		1	1		2	
Ukraine			4		4	
Honduras		5	3		8	
Iran			1		1	
Grand	l Total	955	3,429	96	4,480	



U.S. - CUBA RELATIONS & CUBAN MIGRATION



Source: Council on Foreign Relations - www.cfr.org/timeline/us-cuba-relations

